

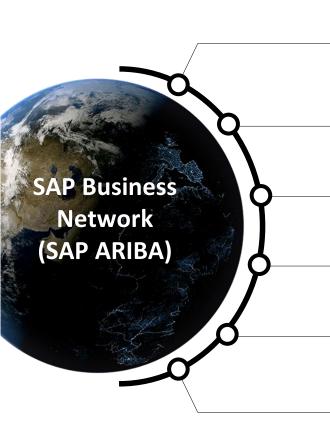
# Ariba Network Standard Account Supplier Registration

Supplier Enablement Business Use Only



#### What is SAP Business Network®





SAP Business Network® is a hosted service that enables suppliers and buyers to form relationships and conduct transactions over the internet.

It enables the automation of certain aspects of the business relationship, providing improved business practices and reducing business costs.

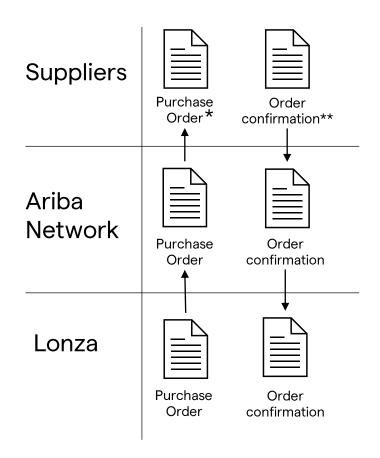
SAP Business Network enables the electronic processing of orders, order confirmations and advance ship notices.

SAP Business Network enables buyers and suppliers to track the status of purchase orders in real time. Real-time tracking increases commercial confidence.

By automating the process of sending and receiving purchase orders, SAP Business Network eliminates unnecessary steps and manual processing.

SAP Business Network automatically routes purchase orders documents to suppliers through cXML, email, fax, or EDI. It can send them directly to the automated order receiving system, or it can store them for online viewing. As a supplier, you specify how you want to receive them, and SAP Business Network takes care of format, protocol, and delivery details.



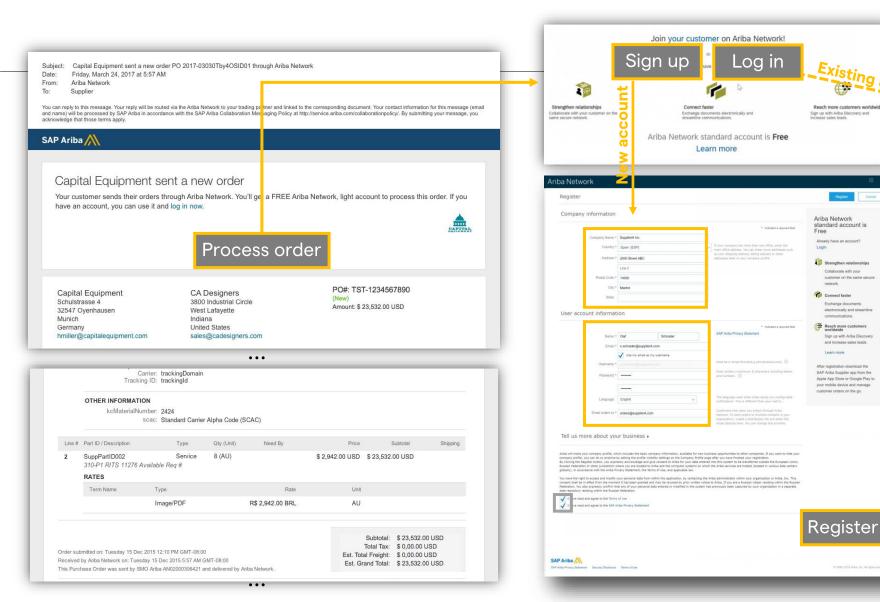


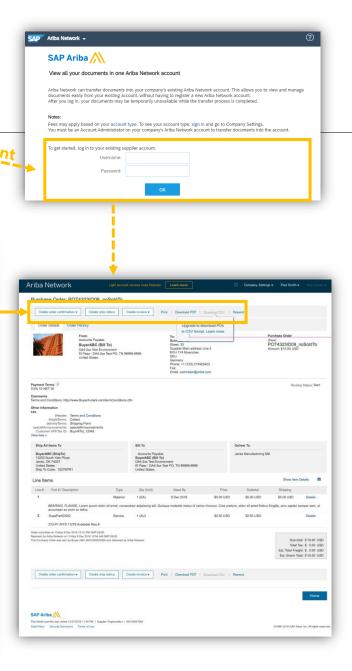
\*SAP Business Network automatically routes purchase orders documents to suppliers through cXML, email, fax, or EDI. It can send them directly to the automated order receiving system, indicated email address or it can store them on your account for online viewing. As a supplier, you specify how you want to receive the documents, and SAP Business Network takes care of format, protocol, and delivery details

\*\* Lonza encourages suppliers to confirm orders as it ensures us as your Customer that you will deliver the product and/or service under the conditions that have been set out.

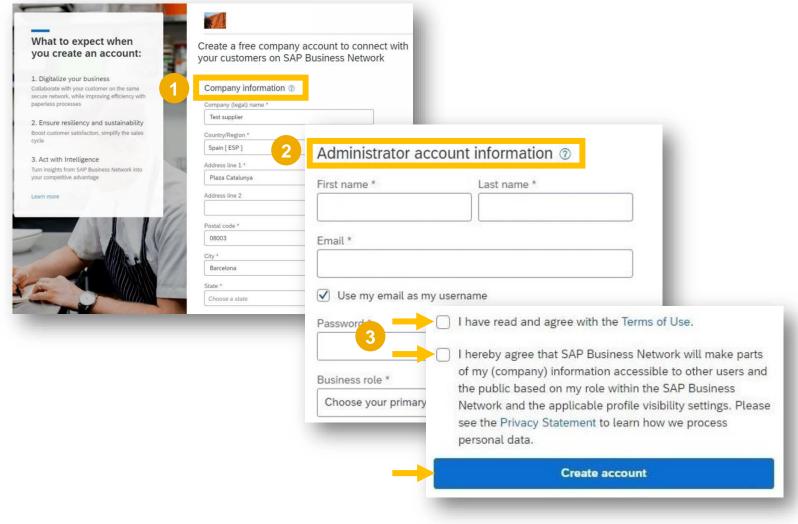
However, in general, the order confirmation is a non-mandatory document but can be requested by Lonza for specific orders.

# Standard Account – starting with Interactive order





### Register For A Standard Account – New account Configure Account, Accept Terms of Use, And Register

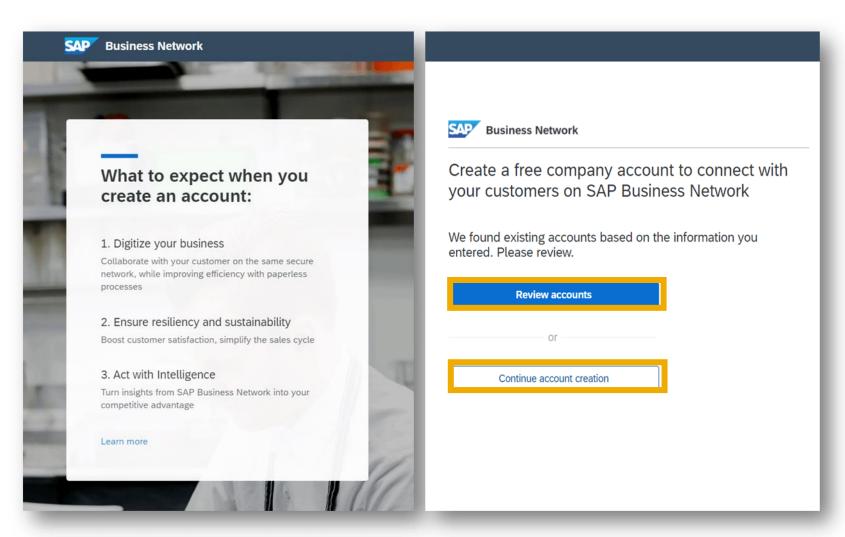




- 1. Review your Company Information
- 2. Enter your **Administrator Account Information**
- 3. Accept **Terms of Use** and **Privacy Statement** click on **Create account**

### Register for A Standard Account Review Potential Existing Accounts



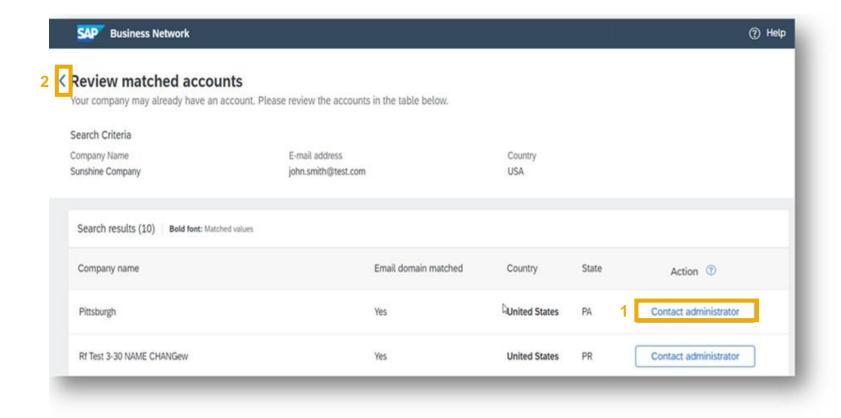


SAP Business Network checks for potential existing accounts.

- You can click Review accounts in this step to check already existing accounts for your company
- If you want to skip this step, press Continue account creation

# Register For A Standard Account

## Create New Account Or Contact Account Administrator



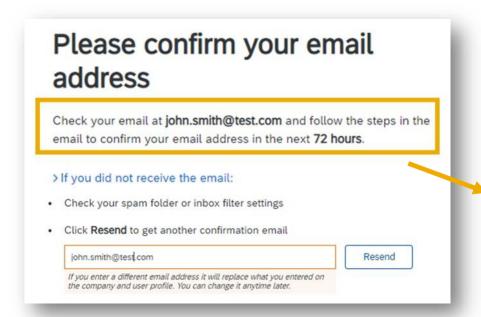


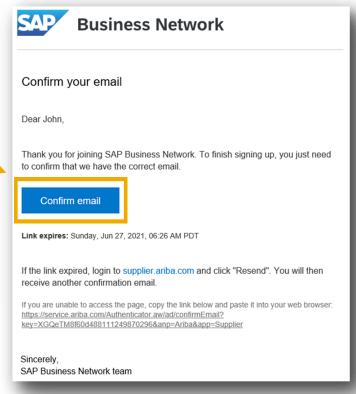
SAP Business Network shows you all existing accounts related to your company information. You have the two following options:

- You can contact the administrator of one of the accounts by clicking on
   Contact Administrator
- 2. You can continue with the creation of a new account by clicking on the back arrow

#### Register For A Standard Account Confirm Your Email Address







If you continue to create a new account you will need to confirm your email address in most cases.

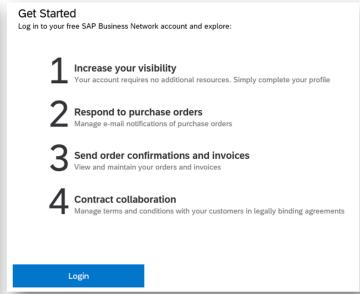
Please activate your account by clicking on the "Confirm email" button.

Note: The system may skip this step. In that case please continue directly in your browser by clicking on Complete my Company Profile later.

### Register For A Standard Account Share Your ANID With Lonza







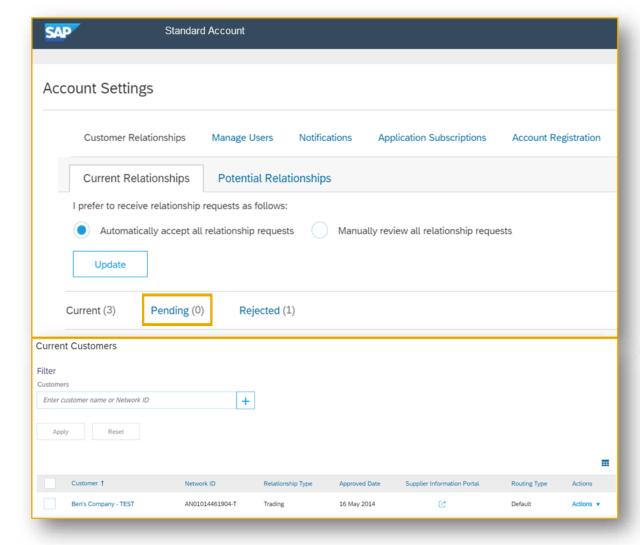
Congratulations! Your SAP Business Network Standard Account was successfully created and configured!

You will receive an email with your **Business Network ID** (ANID).

#### **IMPORTANT:**

Send this ANID to <a href="mailto:supplierenablement@lonza.com">supplierenablement@lonza.com</a>

# Register For A Standard Account Confirm The Relationship With Lonza





Lonza will establish the relationship on SAP Business Network automatically.

 In case you have setup your account to "Manually review all relationship requests", please check your pending customers and confirm the relationship manually.

# **Support Options**

- SAP Business Network Support Pages
  - Standard Account specific documentation
  - SAP Business Network Supplier Training
- Supplier Information Portal
   Lonza AG functional guides, technical specifications,
   and support resources
- Lonza enablement Team
   Contact us at <u>supplierenablement@lonza.com</u>



# Lonza

# Thank you!

